

MBRF2060CTP

Green Products

Technical Data Data Sheet N0145 Rev. A

MBRF2060CTP SCHOTTKY RECTIFIER

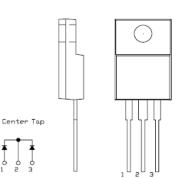
Applications:

- Switching power supply
- Converters
- Free-Wheeling diodes
- Reverse battery protection
- Center tap configuration

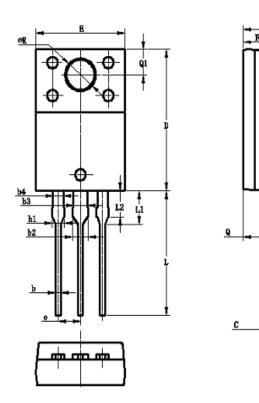
Features:

- 150 °C TJ operation
- Center tap configuration
- Low forward voltage drop
- High purity, high temperature epoxy encapsulation for
- enhanced mechanical strength and moisture resistance
- High frequency operation
- Guard ring for enhanced ruggedness and long term reliability
- Terminals: pure tin plated, solderable per MIL-STD-750, Method 2026
- This is a Pb Free Device
- All SMC parts are traceable to the wafer lot
- Additional testing can be offered upon request

Mechanical Dimensions: In mm



OUTLINE DRAWING



	OPTION 1(CJ)		OPTIO	N 2(HD)
Dim	Min	Max	Min	Max
Α	4.4	4.6	4.30	4.70
b	0.6T	ΥP	0.50	0.75
b1	1.3T	ΥP	1.30	1.40
b2	1.7T	ΥP	1.70	1.80
b3	1.6T	ΥP	1.50	1.75
b4	1.2T	ΥP	1.10	1.35
С	0.60	ГҮР	0.50	0.75
D	14.8	15.1	14.80	15.20
Е	10.06	10.26	9.96	10.36
е	2.55	ГҮР	2.54TYP	
F	2.9	3.1	2.80	3.20
G	6.5	6.9	6.50	6.90
L	12.7	13.7	12.8	13.2
L1	3.4	3.8	3.60	4.00
L2	2.6	3.0	-	-
Q	2.5	2.9	2.50	2.90
Q1	2.5 2.9		2.70REF	
ØR	3.5REF		3.50	REF

China - Germany - Korea - Singapore - United States http://www.smc-diodes.com - sales@ smc-diodes.com -

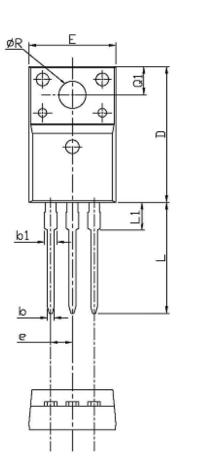


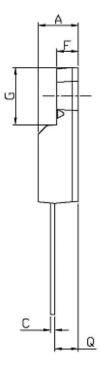
Data Sheet N0145 Rev. A

Technical Data

MBRF2060CTP

Green Products





	ODTI	201.2	ODT	
	OPTIC	JN 3	UPT	ON 4
Dim	Min	Max	Min	Мах
Α	4.53	4.93	4.50	4.90
b	0.71	0.91	0.70	0.90
b1	1.15	1.39	1.33	1.47
С	0.36	0.53	0.45	0.60
D	15.67	16.07	15.67	16.07
E	9.96	10.36	9.96	10.36
е	2.54	ГҮР	2.54 BSC	
F	2.34	2.76	2.34	2.74
G	6.50	6.90	6.48	6.88
L	12.37	12.77	12.78	13.18
L1	2.23	2.63	3.03	3.43
Q	2.56	2.96	2.56	2.96
Q1	3.10	3.50	3.10	3.50
ØR	2.98	3.38	3.08	3.28

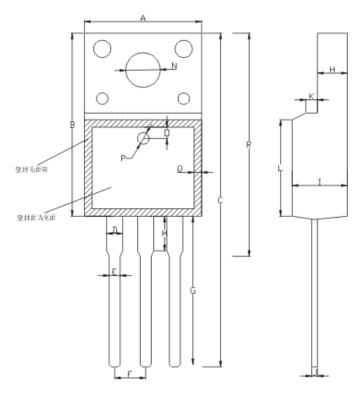
China - Germany - Korea - Singapore - United States
http://www.smc-diodes.com - sales@ smc-diodes.com



Technical Data Data Sheet N0145 Rev. A

MBRF2060CTP

Green Products



A:10.20	$) \pm 0.50$	B:15.90	± 0.50	C:29.00	± 1.00	D:1.24	± 0.10
E:0.80	± 0.10	F:2.54	± 0.10	G:13.10	$\pm 1,0$	H:2.55	± 0.05
I:4.70	± 0.05	J:0.50	± 0.05	K:1.20	± 0.20	L:8.00	± 0.50
M:3.00	± 0.50	N:3.20	± 0.20	O:1,25	± 0.05	P:1.5	± 0.05
Q:1.0	±0.20	R:19.2	± 1.0				

OPTION 5 (SR)

ITO-220AB




Technical Data Data Sheet N0145 Rev. A

MBRF2060CTP

Green Products

Marking Diagram:



Cautions: Molding resin Epoxy resin UL:94V-0

Ordering Information:

Where	XXXXX	is	YYWWL

MBR	= Device Type
F	= Package type
20	= Forward Current (20A)
60	= Reverse Voltage (60V)
CTP	= Configuration
SSG	= SSG
YY	= Year
WW	= Week
L	= Lot Number

Device	Package	Shipping
MBRF2060CTP	ITO-220AB (Pb-Free)	50pcs / tube

For information on tape and reel specifications, including part orientation and tape sizes, please refer to our Tape and Reel Packaging Specification.

Maximum Ratings:

Characteristics	Symbol	Condition	Max.	Units
Peak Repetitive Reverse Voltage Working Peak Reverse Voltage DC Blocking Voltage	V _{RRM} V _{RWM} V _R	-	60	V
Average Rectified Forward Current (per device)	I _{F (AV)}	50% duty cycle @T _C =80°C, rectangular wave form	20	А
Peak One Cycle Non-Repetitive Surge Current (per leg)	I _{FSM}	8.3 ms, half Sine pulse	150	A



MBRF2060CTP

Green Products

Technical Data Data Sheet N0145 Rev. A

Electrical Characteristics:

Characteristics	Symbol	Condition	Тур.	Max.	Units
Forward Voltage Drop (per leg) *	V _{F1}	@ 10A, Pulse, T _J = 25 °C	0.66	0.80	V
Reverse Current (per leg) *	I _{R1}	$@V_R = rated V_R Pulse T_J = 25 °C$	0.009	1.0	mA
Junction Capacitance (per leg)	C _T	@V _R = 5V, T _C = 25 °C f _{SIG} = 1MHz	250	400	pF

* Pulse Width < 300µs, Duty Cycle <2%

Thermal-Mechanical Specifications:

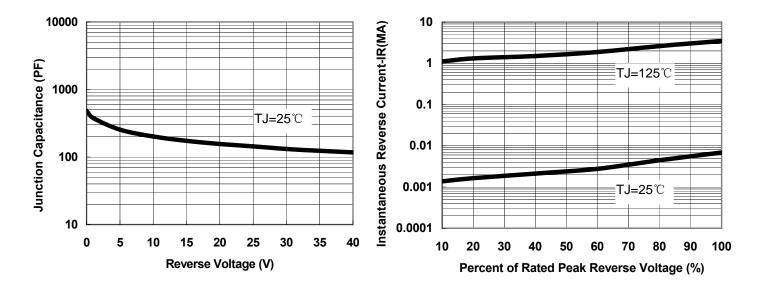
Characteristics	Symbol	Condition	Specification	Units
Junction Temperature Range	TJ	-	-55 to +150	°C
Storage Temperature Range	T _{stg}	-	-55 to +150	°C
Typical Thermal Resistance Junction to Case	$R_{ ext{ heta}JC}$	DC operation	2.3	°C/W
Typical Thermal Resistance Case to Heat Sink	$R_{ hetaCS}$	Mounting surface, smooth and greased(only for ITO-220)	0.50	°C/W
Approximate Weight	wt	-	2	g
Case Style		ITO-220AB		



MBRF2060CTP

Technical Data Data Sheet N0145 Rev. A

Green Products







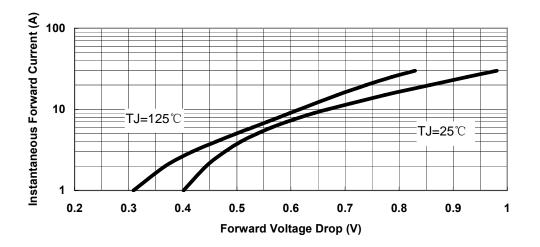


Fig.3-Typical Instantaneous Forward Voltage Characteristics



Technical Data Data Sheet N0145 Rev. A

MBRF2060CTP

Green Products

DISCLAIMER:

1- The information given herein, including the specifications and dimensions, is subject to change without prior notice to improve product characteristics. Before ordering, purchasers are advised to contact the SMC - Sangdest Microelectronics (Nanjing) Co., Ltd sales department for the latest version of the datasheet(s).

2- In cases where extremely high reliability is required (such as use in nuclear power control, aerospace and aviation, traffic equipment, medical equipment, and safety equipment), safety should be ensured by using semiconductor devices that feature assured safety or by means of users' fail-safe precautions or other arrangement.

3- In no event shall SMC - Sangdest Microelectronics (Nanjing) Co., Ltd be liable for any damages that may result from an accident or any other cause during operation of the user's units according to the datasheet(s). SMC - Sangdest Microelectronics (Nanjing) Co., Ltd assumes no responsibility for any intellectual property claims or any other problems that may result from applications of information, products or circuits described in the datasheets.

⁴- In no event shall SMC - Sangdest Microelectronics (Nanjing) Co., Ltd be liable for any failure in a semiconductor device or any secondary damage resulting from use at a value exceeding the absolute maximum rating.

5- No license is granted by the datasheet(s) under any patents or other rights of any third party or SMC - Sangdest Microelectronics (Nanjing) Co., Ltd.

6- The datasheet(s) may not be reproduced or duplicated, in any form, in whole or part, without the expressed written permission of SMC - Sangdest Microelectronics (Nanjing) Co., Ltd.

7- The products (technologies) described in the datasheet(s) are not to be provided to any party whose purpose in their application will hinder maintenance of international peace and safety nor are they to be applied to that purpose by their direct purchasers or any third party. When exporting these products (technologies), the necessary procedures are to be taken in accordance with related laws and regulations.